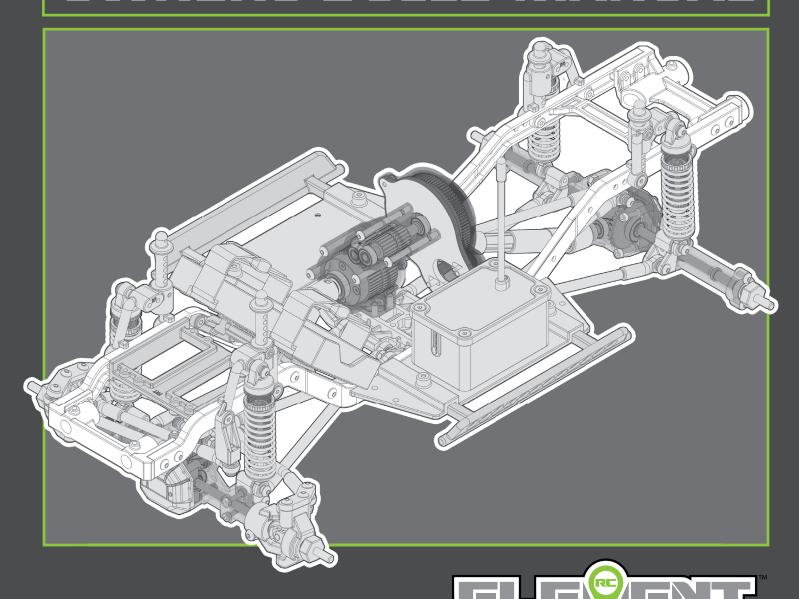


BUILDER'S KIT



OWNERS BUILD MANUAL







Associated Electrics, Inc. 26021 Commercentre Dr. Lake Forest, CA 92630

> Customer Service Tel: 949.544.7500 Fax: 949.544.7501

Follow Us On Social Media





ElementRC

@Element_RC

www.ElementRC.com

AE is a Registered Trademark of Associated Electrics, Inc.
TEAM ASSOCIATED is a Registered Trademark of Associated Electrics, Inc.

REEDY is a Registered Trademark of Associated Electrics, Inc.

FACTORY TEAM is a Registered Trademark of Associated Electrics, Inc.

ELEMENT ™ is a Trademark of Associated Electrics, Inc.

AREA 51 is a Registered Trademark of Associated Electrics, Inc.

 ${\sf STEALTH}\ is\ a\ {\sf Registered}\ {\sf Trademark}\ of\ {\sf Associated}\ {\sf Electrics}, {\sf Inc}.$

 ${\sf GREEN\ SLIME\ is\ a\ Registered\ Trademark\ of\ Associated\ Electrics, Inc.}$

ITEMS NEEDED

The following items are required to build or maintain your Enduro Trail Truck.

- 2mm Allen Wrench (#1501)
- 2.5mm Allen Wrench (#1503)
- Pliers
- Long Nose Pliers
- 5.5mm Nut Driver (#1507
- 7mm Nut Driver (#1508)

OTHER HELPFUL ITEMS

The following items aren't required, but will aid in the building and maintaining of your Enduro Trail Truck.

- Threadlock (#1596) *Not Include
- Green Slime (#1105) *Not Included

Your journey begins here.



INTRODUCTION

Thank you for purchasing this Element RC product. This assembly manual contains instructions and tips for building and maintaining your new Enduro chassis. Please take a moment to read through this manual to help familiarize yourself with these steps. We are continually changing and improving our designs; therefore, actual parts may appear slightly different than in the illustrations. New parts will be noted on supplementary sheets located in the appropriate parts bags.

ENDURO BUILDERS KIT

A performance rig built to endure. When hitting the trail, you want to do it with confidence and the answer is the all new Enduro Builders Kit!

At the heart of the Enduro is our revolutionary Stealth® X gearbox. Although the exterior appears to have a conventional 3-gear transmission look, the inside is far from conventional. The Stealth® X features the ability to adjust the rear drive ratio independently from the front drive in 3 levels. Stock overdrives the front end 5.7%, option I provides a one-to-one drive ratio front to rear and option 2 overdrives the front end I 1.83%.

Feeding the power to the tires are 3-piece telescopic driveshafts with an extruded aluminum center section, universal front drive axles, and hardened steel ring and pinion gears. For the Builder's Kit, we decided to also include machined steel versions of the 5.7% and 11.83% transmission gears. With the Enduro drivetrain, delivering useful and reliable power will not be an issue.

We relocated the steering link assembly from the conventional location, to behind the axle (BTA). This feature greatly improves approach angle and front end clearance, making rough terrain much easier to handle.

Knowing that every build is different we gave you the ability to choose what wheelbase you want to suit most bodies on the market. The included optional rear links allow builders to choose between a 12.3, 12.0 and 11.8-inch (313mm, 305mm and 299mm) wheelbase.

With all this packed in one box, we know the Enduro Builder's Kit is ready for the trail - Are you?

FEATURES

- Behind-the-axle (BTA) steering
- · Aluminum steering plates
- Integrated servo winch mount
- Threaded aluminum shock bodies
- Adjustable rear 4-link bars
- Machined steel drive gears
- CMS [Chassis Mounted Servo]
- Adjustable front track bar
- Universal front drive axles
- Stamped steel frame rails
- Enclosed receiver box
- 12mm wheel hexes
- · Adjustable front and rear bumper mounts
- Adjustable width rock sliders
- Two battery boxes

- Aluminum Motor Plate
- · Adjustable body posts
- Optimized ball cups for more fluid axle articulation
- Adjustable rear shock mount positions
- Telescopic driveshaft's front and rear
- Extruded aluminum driveshaft splines
- · One-piece rear axle design
- Splined front axle with adjustable caster
- Machined input pinion gear
- Metal ring gear
- Machined steel top shaft
- Machined metal idler gears
- Heavy duty 5mm diameter steel links
- Metal ball bearings included

3x28mm (41078)

(\bigcirc)			
	2x5mm (31511) Aluminum (8566)	2.5×10 mm (31350)	
Servo	2x8mm (7187)	2.5x14 mm (41077)	
	2.5x6mm (41079)	3x8mm (25201) Aluminum (8553) Titanium (91592)	
	2.5×10 (41087)	3×10mm (25202) Aluminum (8555) Titanium (91593)	
	2.5×14 (71032)	3×12mm (25203) Aluminum (8556) Titanium (91594)	
Dri	2.5×16 (41086)	3x14mm (89208) Aluminum (8567) Titanium (91595)	
MISC. SCREWS	EWS 3x3mm (25225)	REWS (BHCS)	BUTTON HEAD SC
Shoulder Scre		2.6x10mm (41088)	
	ALLS	3x5mm (31530) PIVOT E	
LINKS	Pivot Ball, 6mm (42041)	3x6mm (31531) Titanium (91580)	
93mm 96mm 83mm 73mm	Pivot Ball, Upper Shock (42041)	3x8mm (31532) Aluminum (8552) Titanium (91581)	
	M3 Locknuts (25215) Aluminum (31550)	3x10mm (25211) Aluminum (8554) Titanium (91582)	
	M4 Locknut W/Flange (25391)	3x12mm (89202) Titanium (91583)	
		3v14mm (25197)	
	GS	3x14mm (25187) Titanium (91584) BEARIN	\
	5x10x4 mm (91560)	Titanium (91584)	
		3x16mm (89203)	4

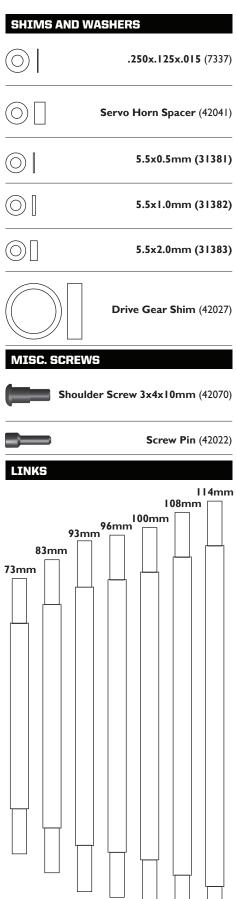




TABLE OF CONTENTS

8/26/2019

COVER

INTRODUCTION

1:1 HARDWARE "FOLD OUT"

TABLE OF CONTENTS

CHASSIS BUILD (BAG 1, 2)

ELECTRONIC MOUNTS BUILD (BAG 3)

GEARBOX BUILD (BAG 4)

FRONT AXLES BUILD (BAG 5)

REAR AXLES BUILD (BAG 6)

LINKS BUILD (BAG 7)

DRIVESHAFTS BUILD (BAG 8)

SHOCKS BUILD (BAG 9)

BODY POSTS BUILD (BAG 10)

15 NOTES

TATALOG

OPTIONAL GEARBOX BUILD

75 TRAIL TIPS

BACK COVER

USING THIS MANUAL



This symbol indicates a special note or instruction in the manual.



This symbol indicates the number of the same part that is required.



This symbol indicates the order within a step to assemble parts.



This symbol indicates a Trail Tip.



This symbol indicates where Black Grease should be applied.



This symbol indicates where Green Slime can be applied.



This symbol indicates where Thread Lock Adhesive should be applied.



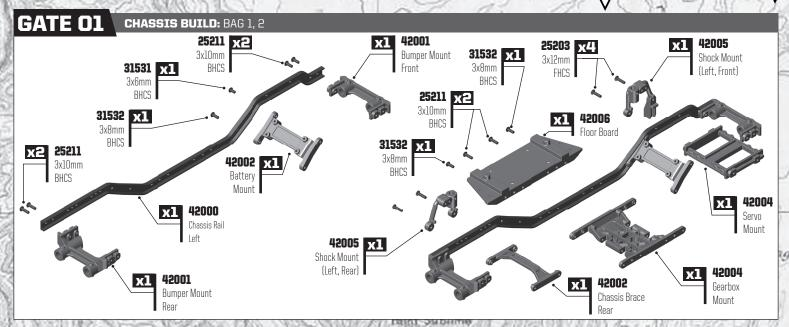
This symbol indicates where Shock Fluid should be applied.

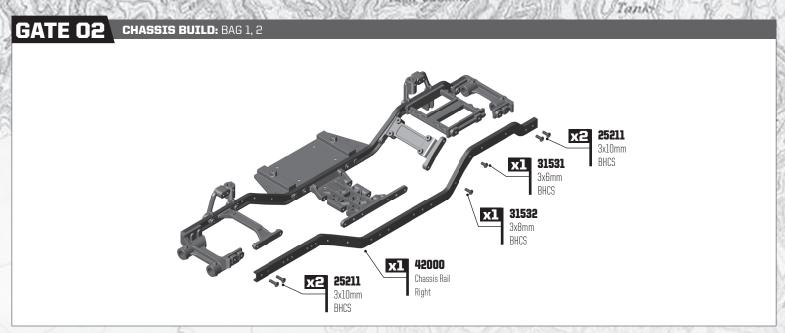


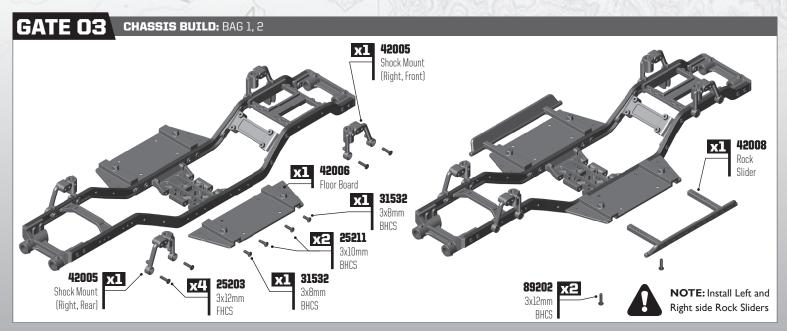
There is a 1:1 hardware foldout page in the front of the manual. To check the size of a part, line up your hardware with the correct drawing until you find the exact size. Each part in the foldout has a number assigned to it for ordering replacement parts.

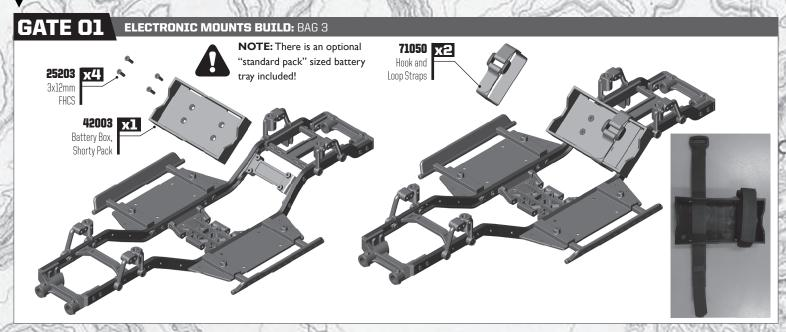


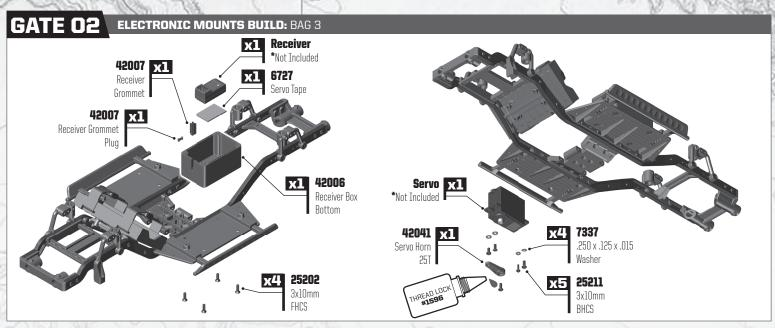


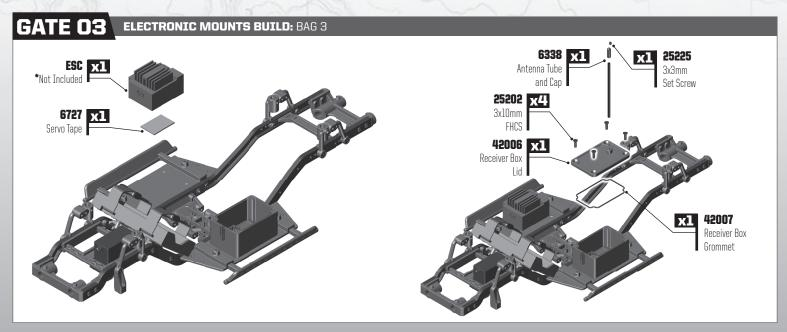






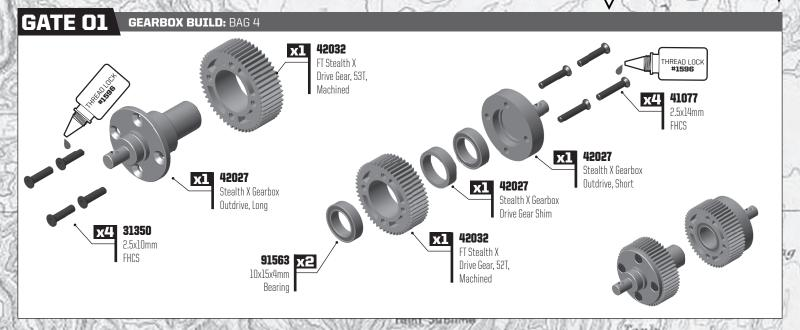


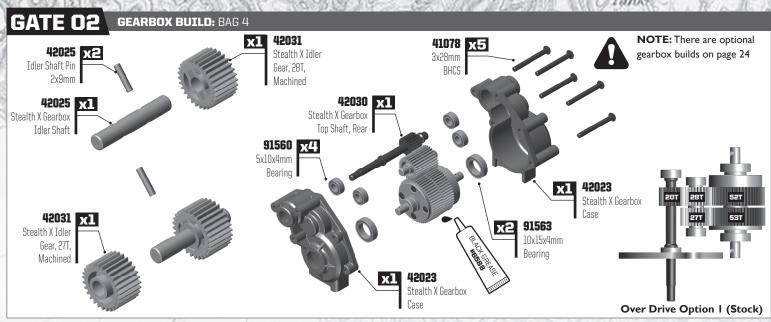


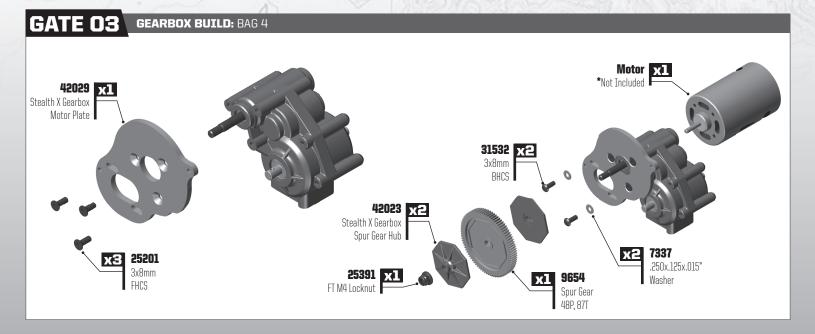


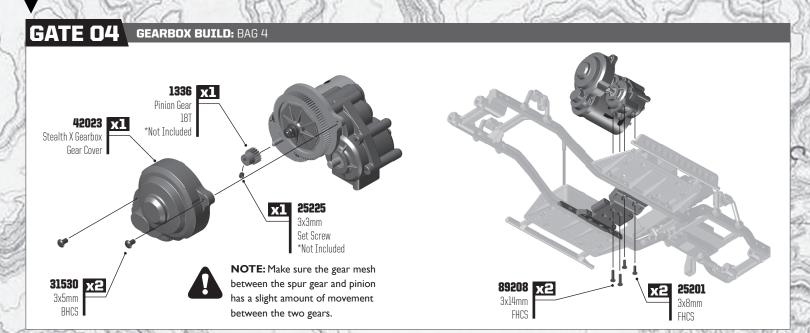


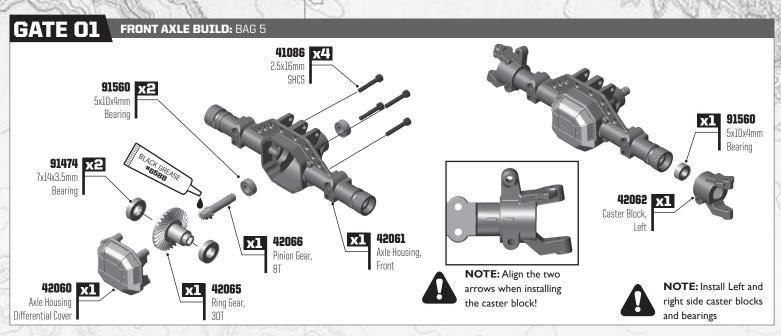


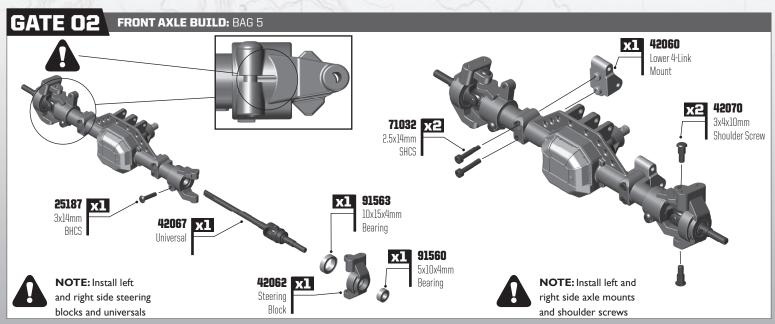






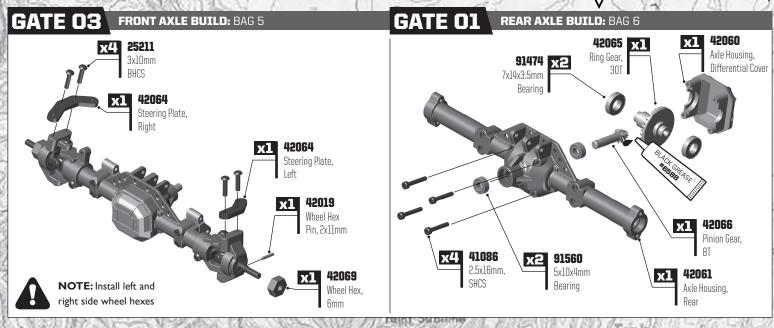


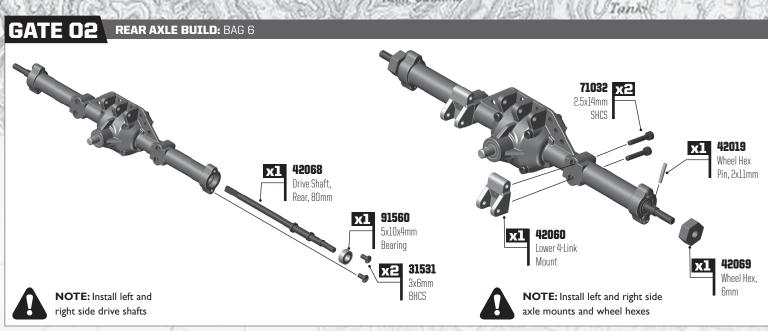


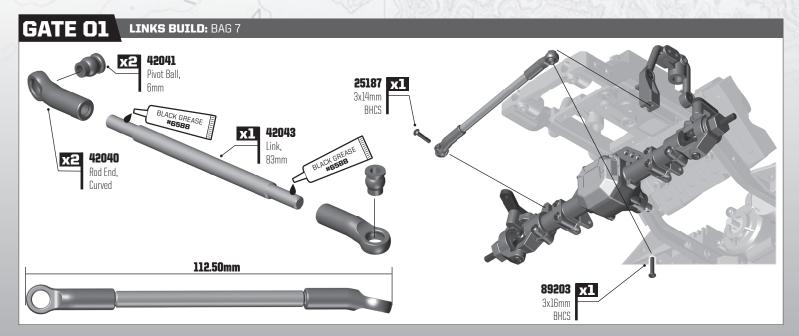


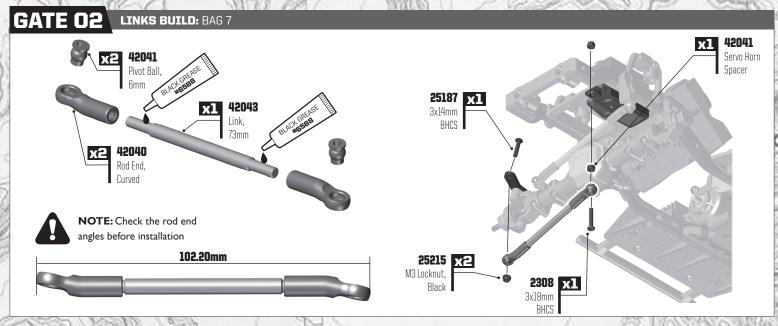


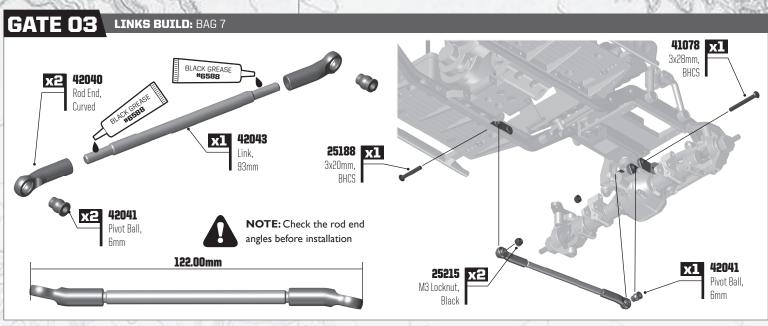


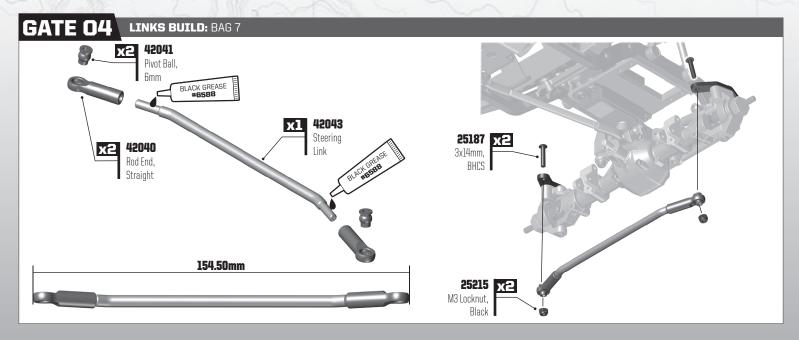






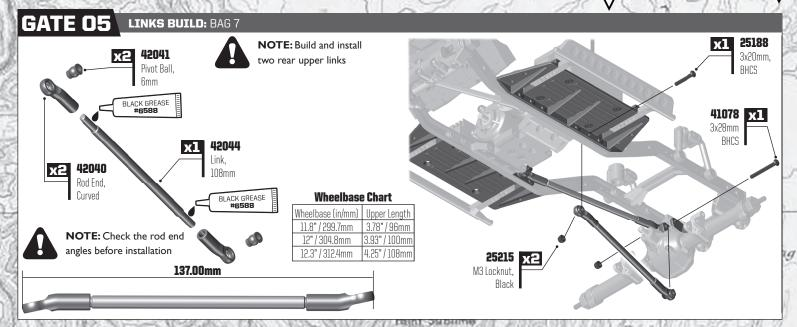


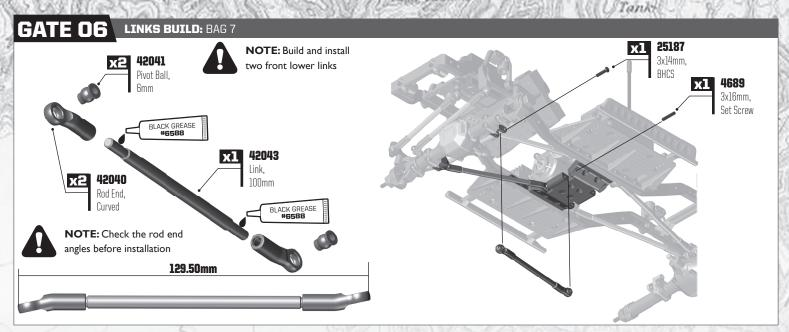


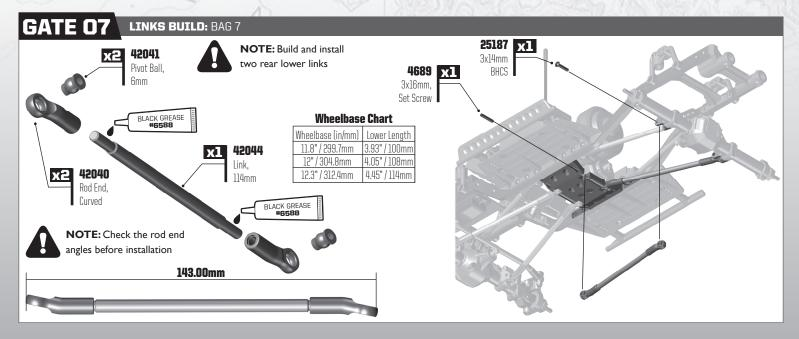


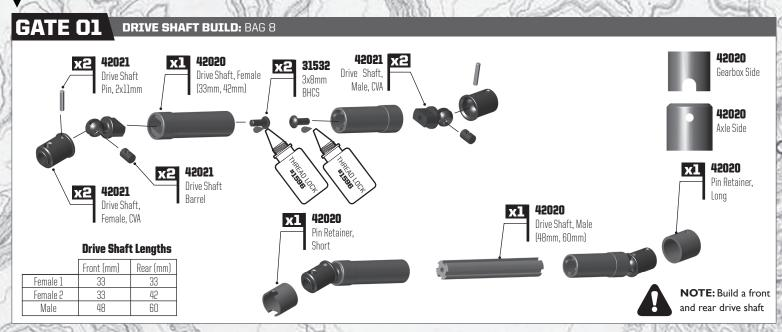


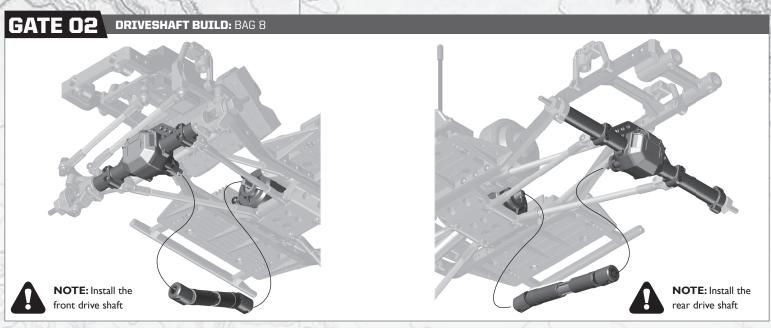


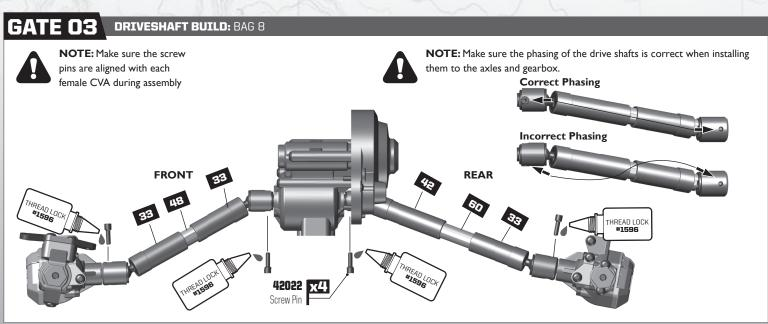




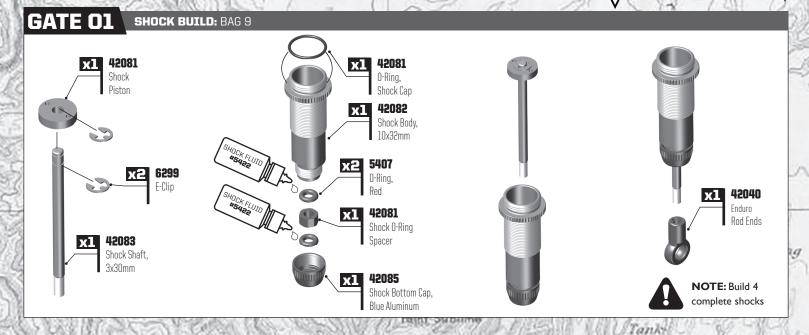








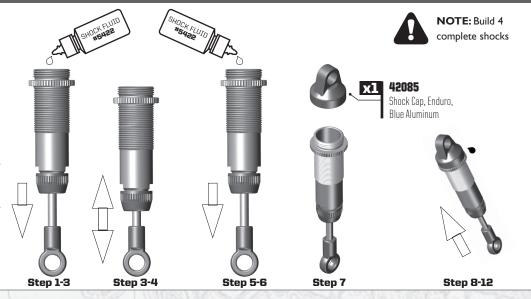


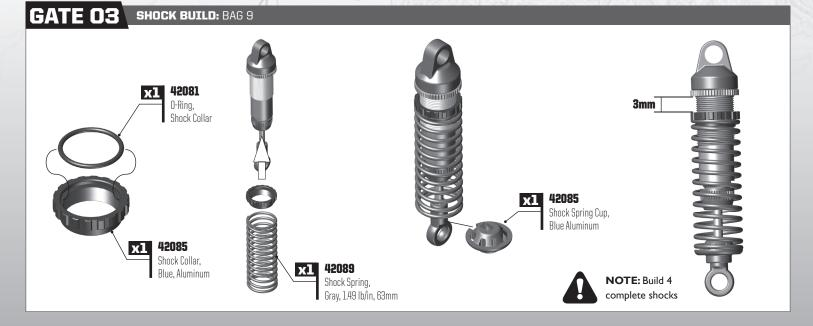


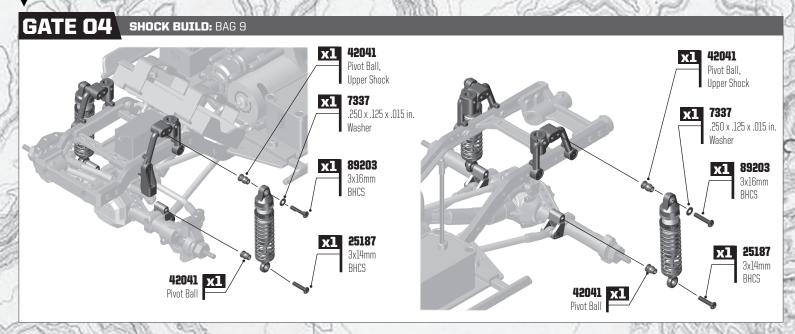
GATE 02 SHOCK BUILD: BAG 9

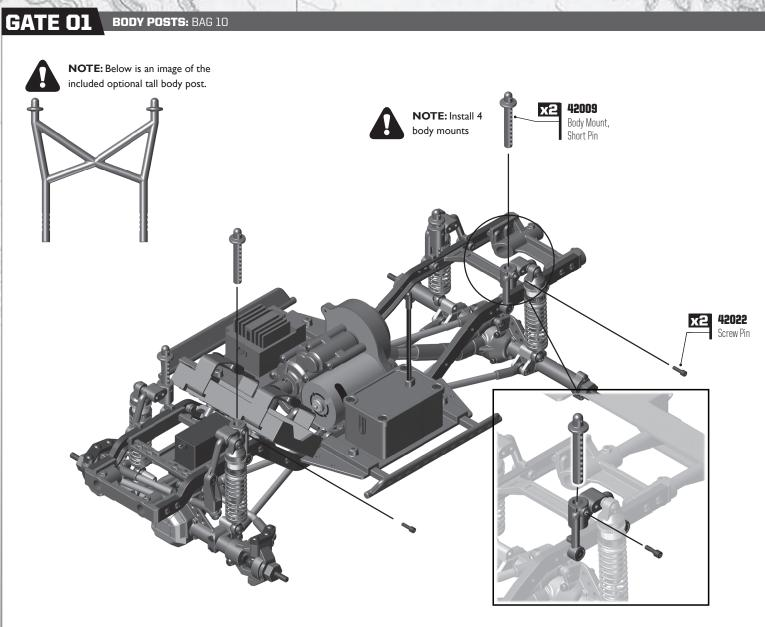
Shock Bleeding Steps:

- Pull shock shaft down.
- 2. Fill shock body 3/4 full with silicone fluid.
- 3. Slowly move the shock shaft up and down to remove air from under piston.
- 4. Wait for bubbles to come to surface.
- 5. Fill shock body to top with silicone fluid.
- 6. Place a drop of oil in the cap and on cap threads.
- 7. Install cap and tighten completely.
- 8. Slowly compress shaft all the way to the top. If there is pressure at the top of the stroke, there is too much oil or air. You must bleed it out.
- 9. Slowly pull shaft out.
- 10. Unscrew the cap 3/4 turn and tilt the shock at a slight angle.
- 11. Slowly compress the shaft to push out excess oil and air.
 You should see bubbles coming out from under the cap.
- 12. With the shaft compressed, tighten the cap and re-check for pressure at the top of the stroke. If there is still pressure, repeat steps 9 thrull.









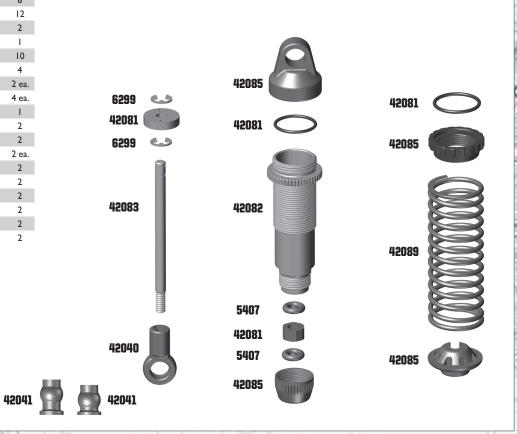




N L□L¶ - } - `

Shocks

5407	O-Rings, Red, Silicone	8
6299	E-Clipp, 1/8"	12
42040	Enduro Rod Ends	2
42041	Enduro Pivot Balls Set	- 1
42054	FT Enduro Pivot Ball, Steel	10
42055	FT Enduro, Shock Bushing, Steel	4
42079	Enduro Shock Parts, Black Aluminum	2 ea.
42080	Enduro Shock Parts	4 ea.
42081	Enduro Shock Internals	- 1
42082	Enduro Shock Body, Silver, 10x32mm	2
42083	Enduro Shock Shaft, 3x30mm	2
42085	Enduro Shock Parts, Blue Aluminum	2 ea.
42086	FT Enduro Shock Body, Bronze, 10x32mm	2
42087	Shock Spring, Green 0.71 lb/in, 63mm Long	2
42088	Shock Spring, White, 0.95 lb/in, 63mm Long	2
42089	Shock Spring, Gray, 1.49 lb/in, 63mm Long - KIT	2
42090	Shock Spring, Blue, 2.09 lb/in, 63mm Long	2
4209 I	Shock Spring, Yellow, 2.47 lb/in, 63mm Long	2



Tie Rods/Links

42040	Enduro Rod Ends	I
42041	Enduro Pivot Balls Set	1
42043	Enduro Front Links Set	1
	(Steering, 73mm, 83mm, 90mm, 100mm)	
42044	Enduro Rear Links Set	I
	(96mm, 100mm, 108mm, 114mm)	
42054	FT Enduro Pivot Balls, Steel	10
42055	FT Enduro Shock Bushings, Steel	4



Wheelbase Chart

Wheelbase (in/mm)		
		3.93" / 100mm
12" / 304.8mm	3.93" / 100mm	4.05" / 108mm
12.3" / 312.4mm	4.25" / 108mm	4.45" / 114mm



42040 🗉



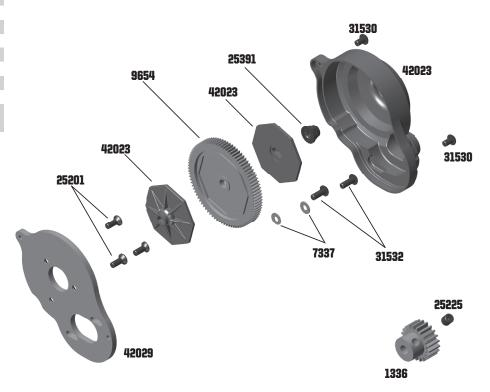
42043





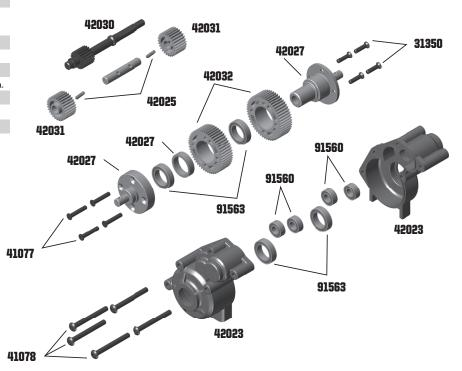
Motor Mount

1336	18T 48P Aluminum Pinion	1
7337	Washers, $.250 \times .125 \times .015$	4
9654	Spur Gear, 87T, 48P	1
25201	M3x8mm FHCS	10
25225	M3x3mm Set Screw	10
25391	FT M4 Locknuts, Blue	10
31530	M3x5mm BHCS	10
31532	M3x8mm BHCS	10
42023	Stealth X Gearbox	1
	(Case, Gear cover, Spur Gear Hubs)	
42029	Stealth X (Motor Plate)	I



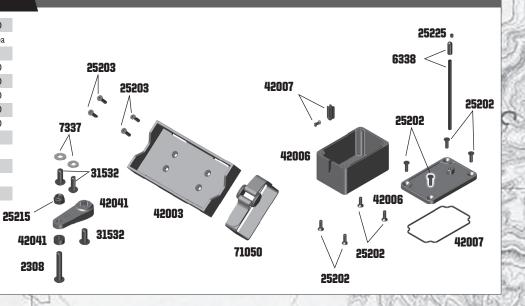
Transmission

31350	M2.5c10mm FHCS	10
41077	M2.5x14mm FHCS	10
41078	M3x28mm BHCS	10
42023	Stealth X Gearbox	I
	(Case, Spur Gear Hubs, Gear Cover)	
42025	Stealth X Idler Shaft, Idler Shim, Pins	1
42027	Stealth X Outdrives	I
42030	Stealth X Top Shaft (Stock Gearbox)	- 1
4203 I	FT Stealth X Idler Gear, Machined (26T, 27T, 28T)	I ea.
42032	FT Stealth X Drive Gear Set, Machined	1
91560	FT Bearings, 5x10x4mm	4
91563	FT Bearings, 10x15x4mm	4



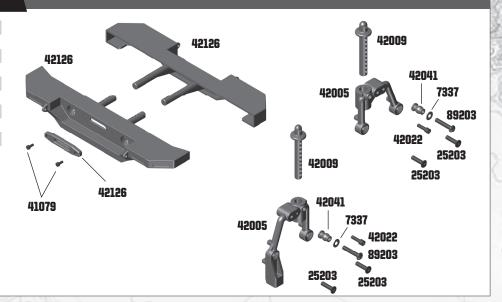
Battery Tray/Radio Box

2308	M3×18mm BHCS	10
6338	Antenna Tube and Cap	I ea
7337	Washers, .250 x .125 x .015	4
25202	M3×10mm FHCS	10
25203	M3×12mm FHCS	10
25215	M3 Locknut	10
25225	M3x3mm Set Screws	10
31532	M3x8mm BHCS	10
42003	Enduro Battery Box (Small x1, Standard x1)	- 1
42006	Enduro Receiver Box (Bottom, Top)	- 1
42007	Enduro Receiver Box (Grommet, Plug, Gasket)	- 1
42041	Enduro Servo Horn, Spacer, Pivot Balls	I
71050	Hook and Loop Straps	2



Bumpers/Body Mounts

7337	Washers, .250 x .125 x .015	4
25203	M3x12mm FHCS	10
41079	M2.5x6mm SHCS	10
42005	Shock Mount Set	I ea
42009	Enduro Body Posts (4 Short, I Tall)	4
42022	Screw Pin, 4x12mm	6
42041	Enduro Pivot Ball Set	1
42126	Sendero Bumpers and Fairlead, Black	I ea
89203	M3×16mm BHCS	10



Drive Shafts

31532	M3x8mm BHCS	10
42020	Enduro Drive Shaft Parts, Molded	1
42021	Enduro Drive Shaft Parts, Machined	1
42022	Scrow Pin 4×12mm	6

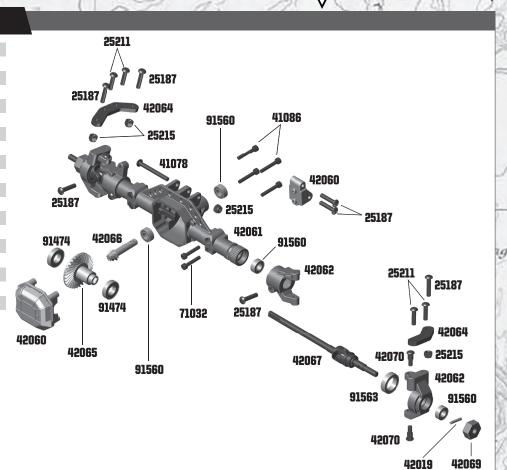




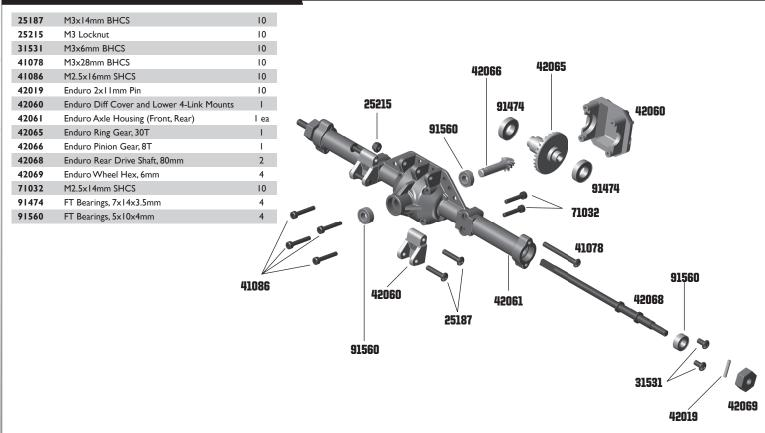
19

Front Axle

н			
	25187	M3x14mm BHCS	10
	25211	M3x10mm BHCS	10
	25215	M3 Locknut	10
	41078	M3x28mm BHCS	10
	41086	M2.5x16mm SHCS	10
	42019	Enduro 2x11mm Pin	10
	42060	Enduro Diff Cover and Lower 4-Link Mounts	- 1
	42061	Enduro Axle Housing (Front, Rear)	I ea.
	42062	Enduro Caster Blocks and Steering Blocks	I ea.
	42064	Enduro Steering Block Arms	I ea.
	42065	Enduro Ring Gear, 30T	- 1
	42066	Enduro Pinion Gear, 8T	- 1
	42067	Enduro Front Universal, Driveshaft, 80mm	2
	42069	Enduro Wheel Hex, 6mm	4
	42070	Enduro Shoulder Screw (M3x10mm)	6
	71032	M2.5x14mm SHCS	10
	91474	FT Bearings, 7x14x3.5mm	4
	91560	FT Bearings, 5x10x4mm	4
	91563	FT Bearings, 10x15x4mm	4




Rear Axle



Wheel/Tire

25391	FT M4 Locknuts, Blue	10
41088	M2.6x10mm	10
42100	Enduro Method 701 Trail Series Wheel, 1.9" Bronze	4
42101	Enduro Method 701 Trail Series Wheel, 1.9" Black	4
42102	FT Enduro Beadlock Rings, Brass	4
42103	FT Enduro Beadlock Hex Adapter, Aluminum	4
42104	FT Enduro Beadlock Hex Adapter, Brass	4
42105	FT Tire Insert, 1.9"	2
42106	General Grabber X3 Tire w/Insert	2



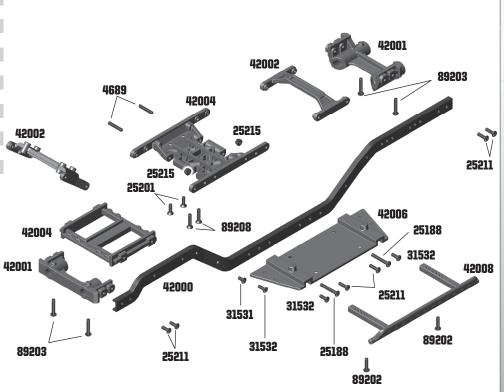


NOTE: Install #41088 screws in a crossing pattern



Chassis

4689	M3x16mm Set Screw	10
25188	M3x20mm BHCS	10
25201	M3x8mm FHCS	10
25211	M3x10mm BHCS	10
25215	M3 Locknuts	10
31531	M3x6mm BHCS	10
31532	M3x8mm BHCS	10
42000	Enduro Chassis Rail Set	I
42001	Enduro Bumper Mount Set (Front, Rear)	I ea.
42002	Enduro Frame Mounting Plates	I ea.
42004	Enduro Gearbox and Servo Mounts	I ea.
42006	Enduro Floor Boards and Receiver Box	I ea.
42008	Enduro Rock Sliders	2
89202	M3x12mm BHCS	10
89203	M3x16mm BHCS	10
89208	M3x14mm FHCS	10





SHOCK FLUIDS

5420	10 Weight Silicone Shock Fluid	2oz.
542 I	20 Weight Silicone Shock Fluid	2oz.
5422	30 Weight Silicone Shock Fluid	2oz.
5423	40 Weight Silicone Shock Fluid	2oz.
5424	22.5 Weight Silicone Shock Fluid	2oz.
5425	80 Weight Silicone Shock Fluid	2oz.
5426	27.5 Weight Silicone Shock Fluid	2oz.
5427	15 Weight Silicone Shock Fluid	2oz.
5428	25 Weight Silicone Shock Fluid	2oz.
5429	35 Weight Silicone Shock Fluid	2oz.
5430	45 Weight Silicone Shock Fluid	2oz.
543 I	55 Weight Silicone Shock Fluid	2oz.
5432	32.5 Weight Silicone Shock Fluid	2oz.
5433	37.5 Weight Silicone Shock Fluid	2oz.
5434	42.5 Weight Silicone Shock Fluid	2oz.
5435	50 Weight Silicone Shock Fluid	2oz.
5436	60 Weight Silicone Shock Fluid	2oz.
5437	70 Weight Silicone Shock Fluid	2oz.
5438	47.5 Weight Silicone Shock Fluid	2oz.

OPTION PARTS

42010	Enduro Bumper Mounts, Hard	1
42013	Enduro Shock Mount Set, Hard	1
42014	Enduro Floor Board, Receiver Box, Hard	1
42015	Enduro Rock Slider, Hard	1
42024	Stealth X Gearbox Top Shaft, Inverse Gearbox	1
4203 I	FT Stealth X Gearbox Idler Gear Set, Machined	I
42032	FT Stealth X Gearbox Drive Gear Set, Machined	1
42033	FT Stealth X Spur Gear Hub, Aluminum	2
42034	Stealth X Gearbox, Complete	1
42054	FT Pivot Ball, Steel (6mm)	10
42055	FT Pivot Ball, Shock Bushing, Steel	4
4207 I	Enduro Diff Cover and Lower 4-Link Mounts, Hard	1
42072	Enduro Axle Housing (Front, Rear), Hard	l ea
42073	Enduro Caster and Steering Blocks, Hard	I
42076	FT Enduro Wheel Hex, 6mm (w/Set Screw) Steel	4
42077	Enduro Axle Kit, Complete (Builds either I front or I rear axle)	1

PINIONS / SPUR GEARS

1335	17T 48P Aluminum Pinion Gear	- 1
1336	18T 48P Aluminum Pinion Gear	1
1337	19T 48P Aluminum Pinion Gear	- 1
1338	20T 48P Aluminum Pinion Gear	1
1339	21T 48P Aluminum Pinion Gear	1
1340	22T 48P Aluminum Pinion Gear	1
1341	23T 48P Aluminum Pinion Gear	1
1342	24T 48P Aluminum Pinion Gear	1
1343	25T 48P Aluminum Pinion Gear	1
1344	26T 48P Aluminum Pinion Gear	1
1345	27T 48P Aluminum Pinion Gear	1
9652	78T 48P Spur Gear	1
9653	84T 48P Spur Gear	- 1
9654	87T 48P Spur Gear (Kit)	ī

BODIES & DECALS

5407	O-Rings, Red, Silicone	8
6332	Body Clips	10
7187	M2x8mm SHCS	10
21173	Body Clips, Small	10
25203	M3x12mm FHCS	10
31509	M2x3mm BHCS	10
31531	M3x6mm BHCS	10
41079	M2.5x6mm SHCS	10
42120	Sendero Body Set, Clear (with Black Body Accessories)	1
42121	Sendero Body, Clear (Cab, Bed, Window Masks)	I
42122	Sendero Body Decal Sheet	1
42123	Sendero Body Accessories, Black	I
42124	Sendero Body Accessories, Chrome	1
42125	Sendero Body Accessories, Satin Chrome	I
42126	Sendero Bumpers (Front, Rear, and Fairlead), Black	1
42127	FT Sendero Fairlead, Aluminum	I
42128	FT Sendero Fairlead, Gunmetal Aluminum	1
42129	FT Sendero Fairlead, Green Aluminum	I
42130	FT Sendero Fairlead, Blue Aluminum	1
42132	Sendero Inner Fenders	I
42133	Element Decal Sheet	1

LUBES & ADHESIVES

1105	FT Green Slime Shock Lube	1
1596	FT Locking Adhesive	1
1597	FT Tire Adhesive, medium	1
6588	Black Grease - 4cc	1
659 I	S.Diff Lube - 4cc	1
6636	Silicone Grease - 4cc	1
6727	Servo Tape	2

MYLAPS TRANSPONDERS

MLP10R120	MyLaps RC4 (3-wire) Transponder	I
MLP10R147	MyLaps RC4 (3-wire) Pro Transponder, Black	I
MLP40R222	MyLaps Transponder Holder	1

XP / AE ELECTRONICS

29204	AE XP-R4 2.4GHz 4CH Receiver	1
29257	AE XPI30 2.4GHz 3CH Radio System	1
29262	ESS-One+ 2017 Engine Sound System	1
29263	ESS-Dual+ Engine Sound System	1
29264	ESS-Air Engine Sound System	1
29265	XP Police Light Bar, 1:10 Scale	I
29266	XP LED RC Light Kit (12 LED's)	1
29267	XP LED Roof Light Kit (4 LED's)	1
29268	XP LED Roof Light Kit (6 LED's)	1
29272	XP 5 LED Aluminum Light Bar, 88mm	I
29273	XP 7 LED ALuminum Light Bar, 120mm	I
29274	XP 10 LED Aluminum Light Bar, 170mm	I
29275	XP LED Light Bar Hardware	I
29277	XP Head and Tail Light Kit	I
29279	XP LED Rock Light Set, I50mm	1
29290	XP DSV System	1



REEDY ELECTRONICS

177-	T ELLOTRONIO	
	MOTORS	
27424	Reedy Radon2 Crawler 16T 5-Slot 1850kV Brushed Motor	- 1
27430	Reedy Crawler 16T 5-Slot RTR Brushed Motor	- 1
	ESC's (SPEED CONTROLLERS)	
29199	Reedy SC400X Brushed Crawler ESC	- 1
	SERVOS & SERVO ACCESSORIES	
27100	RS1206 Digital HV Hi-Speed Competition Servo	- 1
27101	RT1508 Digital HV Hi-Torque Competition Servo	ı
27102	RS1206 Servo Case Set w/screws	ı
27103	RS1206 Servo Gear Set	
27104	RT1508 Servo Case Set w/screws	I
27105	RT1508 Servo Gear Set	- 1
27110	0712MG Digital RTR Servo	I
27111	1514MG Digital RTR Servo	
27114	RT2406 Digital HV Brushless Competition Servo	I
27115	RT2706A Digital HV Aluminim Brushless Competition Servo	I
27116	RC2312 Digital HV Competition Crawler Servo	I
27122	Reedy Aluminum Servo Horn (25)	I
27123	Reedy Aluminum Clamping Servo Horn (25)	- 1
27129	0712MG Servo Gear Set	I
27130	1514MG Servo Gear Set	- 1
27135	RT2406 Gear Set	I
27136	RT2706A Gear Set	I
27139	RT2406 Case Set	- 1
27140	RC2312 Gear Set	- 1
27141	RC2312 Case Set	I
27142	1320MG Digital RTR Servo	ı
	REEDY ACCESSORIES	
647	Silicone Wire 12AWG-Black (1m)	- 1
648	Silicone Wire 14AWG-Black (Im)	I
650	Shrink Tubing - 15pcs 4.5mm x 20mm	1
790	Silicone Wire 13AWG-Black (1m)	

Silicone Wire 13AWG-Black (30m)

LiPo Battery Weight Set - Shorty

791 27304

REEDY BATTERIES / CHARGERS

	BATTERIES	
302	AA Alkaline 1.5V (4)	I
682	Wolfpack 3000mAh 7.2V w/T-Plug connector	I
75 I	Wolfpack LiPo 3300mAh 30C 7.4V w/T-Plug (#730)	I
752	Wolfpack LiPo 4000mAh 35C 7.4V w/T-Plug (#731)	ı
753	Wolfpack LiPo 5400mAh 35C 7.4V w/T-Plug (#732)	1
754	Wolfpack LiPo 7500mAh 30C 7.4V w/T-Plug (#734)	I
755	Wolfpack LiPo 4500mAh 35C 11.1V w/T-Plug (#735)	1
758	Wolfpack LiPo 3000mAh 30C 7.4V Shorty w/T-Plug	I
759	Wolfpack LiPo 3000mAh 30C 11.1V Shorty w/T-Plug	1
27313	LiPo Pro TX/RX 2400mAh 7.4V Flat	1
27315	LiFe Pro TX/RX 1600mAh 6.6V Flat	I
	CHARGERS	
27200	1216-C2 Dual AC/DC Competition Battery Charger	I
27200CN	1216-C2 Dual AC/DC Competition Battery Charger - CHN Plug	I
27200EU	1216-C2 Dual AC/DC Competition Battery Charger - EURO Plug	1
27200UK	1216-C2 Dual AC/DC Competition Battery Charger - UK Plug	I
27201	324-S AC LiPo/LiFe Compact Balance Charger	- 1
27201C2	324-S Charger w/3300mAh 7.4V LiPo Battery	I
27201C2	324-S Charger w/4500mAh 11.1V LiPo Battery	- 1
27202	123-S AC LiPo Compact Balance Charger	I
		I
	CHARGER ACCESSORIES	1
27220	7-in-1 Universal Charge Lead (4mm)	- 1
27221	T-plug Charge Lead (4mm)	I
27222	XH 2-6S Balance Board (4mm)	I
27223	RX Charger Lead FUT (4mm)	
27224	US to IEC 320 C5 angle IMAC Power Cord	
27225	US to IEC 320 C5 angle .5M AC Power Cord	I
27226	EU to IEC 320 C5 angle IMAC Power Cord	- 1
27227	UK to IEC 320 C5 angle IMAC Power Cord	I
27228	AU to IEC 320 C5 angle IMAC Power Cord	1
27229	CN to IEC 320 C5 angle IMAC Power Cord	I
		1
		1
		- 1



23

APPAREL / PROMOTIONAL

	TEE SHIRTS	
SP124*	AE 2017 Worlds Tee, Black (S, M, L, XL-5XL)	I
SP126*	Team Associated Tri T-Shirt, Black (S, M, L, XL-5XL)	- 1
SP140*	Reedy Heritage Tee, Black (S, M, L, XL-5XL)	- 1
SP200*	Element RC Logo Tee, Gray (S, M, L, XL-5XL)	I
SP201*	Element RC Rhombus Tee, Black (S, M, L, XL-5XL)	- 1
	HOODIES/JACKETS	
SP142*	Reedy W19 Hoodie - Black (S, M, L, XL-3XL)	I
SP230	Element RC Zip Up, Black (S, M, L, XL-5XL)	I
SP231	Element RC Hoodie, Black (S, M, L, XL-5XL)	- 1
SP250	Element RC Jacket, Black (S, M, L, XL-2XL)	I
	HATS	
SP20	AE Patch Trucker Hat	- 1
SP430	Reedy Trucker Hat 2018	- 1
SP260	Element RC Hat, Curved Bill, Black	1
SP261	Element RC Hat, Flat Bill, Black	1
SP262	Element RC Beanie, Black	- 1
	BANNERS/MATS CARRIERS	
SP29		
	Team Associated Countertop/Setup Mat	- 1
SP30	Team Associated Pit Mat	
SP31	Reedy Countertop/Setup Mat	I .
SPI15	Reedy Circuit Cloth Banner	I
SP280	Element RC Counter Top Mat	I
SP281	Element RC Pit Mat	ı
SP282	Element RC Pit Towel	I
SP425	FT Fluid Carrier	I
SP426	Team Associated Countertop / Setup Mat	I
SP427	Reedy Countertop / Setup Mat	I
110684	Team Associated Track Banner	- 1
110685	Team Associated Cloth Banner	- 1

TOOLS

1111	FT Turnbuckle Wrench	I
1112	FT 4mm Turnbuckle Wrench	ı
1114	FT Dual Turnbuckle Wrench	1
1449	Off Road Ride Height Gauge	ı
1452	FTTC Ride Height Gauge	1
1498	FT Universal Tire Balancer	I
1499	FT Body Reamer	I
1500	FT 1.5mm Hex Driver	I
1501	FT 2.0mm Hex Driver	I
1502	FT 2.0mm Ball Hex Driver	ı
1503	FT 2.5mm Hex Driver	1
1504	FT 2.5mm Ball Hex Driver	- 1
1505	FT 3.0mm Hex Driver	I
1506	FT 5.0mm Hex Driver	ı
1507	FT 5.5mm Nut Driver	1
1508	FT 7.0mm Nut Driver	ı
1510	FT 1.5mm Hex Replacement Tip	1
1511	FT 2.0mm Hex Replacement Tip	- 1
1512	FT 2.0mm Ball Replacement Tip	I
1513	FT 2.5mm Hex Replacement Tip	ı
1514	FT 2.5mm Ball Replacement Tip	1
1515	FT 3.0mm Hex Replacement Tip	ı
1518	FT HEX Driver Tool Set (3pcs)	1
1519	FT Hex/Nut Driver Tool Set (5pc)	ı
1522	FT Digital Scale, 100/0.01g	1
1555	FT Clutch Gauge, 4 Shoe	I
1568	FT 5.5mm Short Nut Driver	1
1569	FT 7mm Nut Driver,T-Handle	ı
1570	FT 5.5mm Short Nut Driver	I
1571	FT 1:8 Wheel Nut Wrench, 17mm Hex	I
1579	FT Ball Cup Wrench - (will not work on Enduro rod ends)	1
1595	Chassis Weights, 1/4 oz	ı
1650	7 Piece Hex Driver Set	1
1657	FT 1/4" Hex Drive .050" Tip	ı
1658	FT 1/4" Hex Drive 1/16"Tip	ı
1659	FT 1/4" Hex Drive 5/64" - 2.0mm Tip	ı
1660	FT 1/4" Hex Drive 3/32" Tip	ı
1661	FT I/4" Hex Drive I.5mm Tip	ı
1662 1666	FT 1/4" Hex Drive 2.5mm Tip	I
	FT 1/4" Hex Drive 5.5mm Nut Driver Tip	
1667	FT 1/4" Hex Drive 7.0mm Nut Driver Tip	-
	FT 1/4" Hex Drive 8.0mm Nut Driver Tip	ı
1673 1674	FT 1/4" Hex Drive 2.5mm Ball End Tip	i
10/4	FT 1/4" 5 Piece PowerToolTips Set (5/64-2.0mm, 1.5mm, 2.5mm, 5/64"- 2.0mm ball, 2.5mm ball)	1
1475	FT Shock Shaft Pliers	1
1675 1679	FTT-Handle Ratchet Driver	i
1719	FT Camber + Track Width Tool	ı
1717	FT Body Scissors	i
3718	12 Inch Nylon Wire Ties	12
3710	8 Inch Nylon Wire Ties	12
3987	FT Droop Gauge	12
7709	4 Inch Nylon Wire Ties	12
89240	RC8 FT Turnbuckle Wrench	12
0.210		•



GATE 01

STEALTH X: BUILD CONFIGURATION: MOTOR MOUNT FACING REAR (STOCK)



OVERDRIVE:

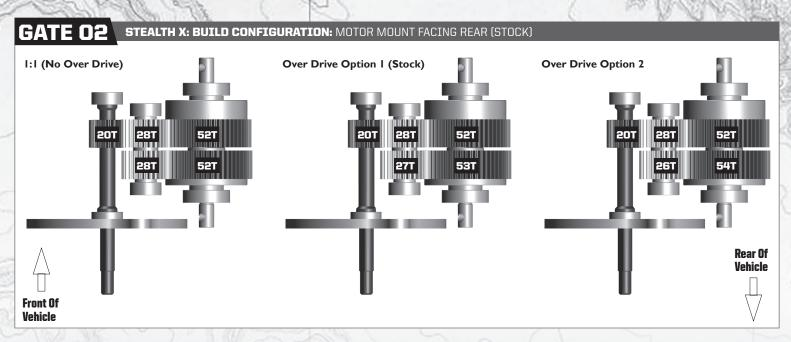
Overdrive is a scenario where the front and rear wheels do not rotate at the same speed. The Stealth X gearbox is designed to allow the front wheels to spin faster than the rear wheels. Overdrive is advantageouse when climbing up rock faces because the front tires will want to pull the vehicle up the rock. On desents, the rear tires rotating slower than the front tires will help keep the chassis more stable and keep the rear tires planted on the ground.

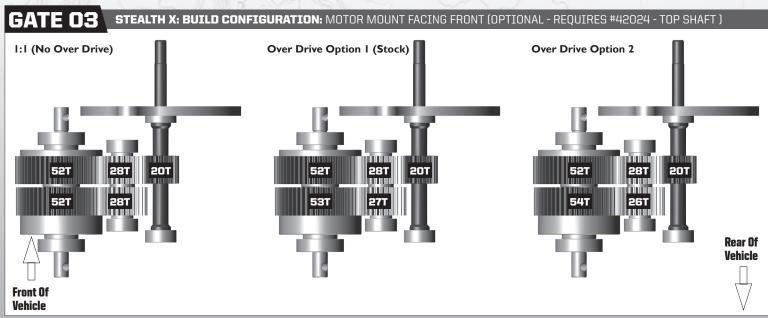
Stealth X:

The Stealth X gearbox allows the driver to change the front to rear drive ratios with 3 separate ratio adjustments to the rear drive shaft. The driver has the option to flip the gearbox direction (motor mount facing the front) the optional inverse top shaft (#42024) is required.

Please Note:

The 20T top shaft, 28T idler gear, and 52T drive gear will always be meshed together in all 6 gearbox configurations.







TRAIL TIPS AND CHECKLIST

PREPARING TO HIT THE TRAIL:

When preparing to hit the trail, it's a good idea to have a checklist to make sure you have everything and don't end up having to head back early. We've compiled a checklist of the things we think you'll need on the trail. We've also left some space for you to add your specific items to the list. Keep in mind these are suggestions and every person will require different items. Weather and altitude will also dictate how much food and water a person will require. Do a little research first before heading out for a full day on the trail.

- □Truck with Charged Battery
- ☐ I-2 spare Charged Batteries for your rig
- □ Radio with Charged Batteries
- □Spare radio batteries
- Check all nuts and screws and tighten them. Including Wheel nuts!
- □ Spare parts (Nuts, Screws, Body Clips, and anything that may wear or break)
- ■Backpack
- □ Water (2 liters per person minimum)
- □ Snacks (protein bars, trailmix, etc.)
- Sturdy shoes (Hiking boots preferably or something with grip and ankle support)
- ☐ Element Hat or Beanie
- •□Element Hoodie or Jacket
- □ Sunscreen
- •□Bug Spray
- •□Lip Balm
- ■ Nut Drivers (Factory Team Nut Drivers #1507, 1508)
- □ Allen wrenches (Factory Team Hex Driver set #1655)
- □Cell phone and charger
- Headlight or flashlight with spare batteries
- □Compact action camera
- •□Camera
- □Tripod
- 🗆
- •
- •
- •
- •
- •□

TREAD LIGHTLY:

Remember, when driving your rig out on the trails, it's important to tread lightly. We all know that the best place to enjoy our hobby is out in nature, and that means we need to preserve it for future hobbyist so we all have a place to enjoy. Here are a few tips to remember when out on the trail.

• Pack In/Pack Out:

Don't leave anything behind. Whether it's trash, parts, or food. If you brought it, take it with you.

National and Public Parks:

If visiting a national park, leave the RC cars at home. It is illegal to drive any radio control vehicle within national park boundaries. Public parks are slightly different, some may allow radio control cars and others may not. Check with your local officials before driving in a public park.

• Be Considerate:

Where ever you drive your radio control car, always be considerate of others. Hikers, bicyclists, and animals should always be given the right of way.

Keep It Quiet:

If you're sharing an area with other people, try to keep the noise to a minimum. If you come across animals or anglers, please be considerate and give them space.

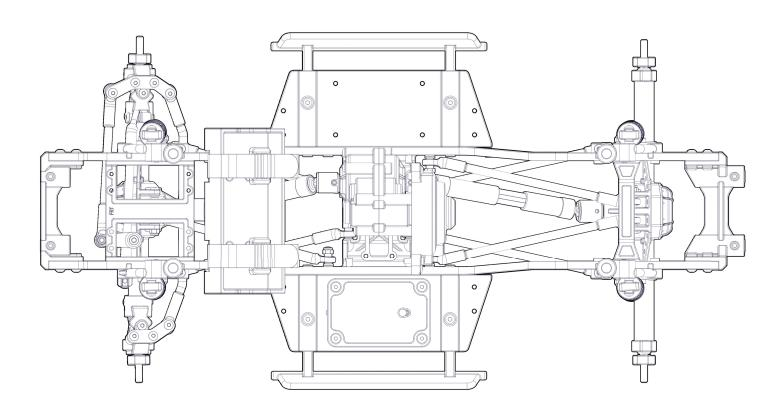
Give A Hoot, Don't Pollute:

When enjoying the outdoors take your trash with you. Not only is it bad for the environment, it's unsightly. If you see trash, pick it up, even if it isn't yours. If we all do our part we can work together to keep our planet beautiful for future generations.

• Only You Can Prevent Wild Fires:

Some of us like to mix camping with RC cars. This is great! Just remember to follow all safety precautions and put out any camp fires before calling it a night. Also, be sure to unplug and **store all LiPo batteries in LiPo sacks and a fire resistant storage device**.







ASSOCIATED ELECTRICS, INC. 26021 COMMERCENTRE DR. LAKE FOREST, CA 92630 USA

CALL: (949) 544-7500 - FAX: (949) 544-7501
CHECK OUT THE FOLLOWING WEB SITES FOR ALL OF OUR KITS,
CURRENT PRODUCTS, NEW RELEASES, SETUP HELP, TIPS, AND RACING INFO!
WWW.ASSOCIATEDELECTRICS.COM
#111991



